
14 May 2020



Roof Bracing



Pre-punched and formed galvanised steel tension bracing system designed to brace roof trusses and wall frames.

This pre-punched and formed galvanised steel brace: Is applied to the truss or wall frame producing a quick and simple fixing. Requires no turn buckle or tensioning device. Ideal for use in all wind speeds including cyclonic areas.

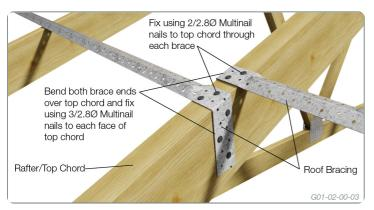
APPLICATION

Roof bracing is a pre-punched 'V' shaped component that fixes in an 'X' or 'V' pattern to the top of the top chord to firmly brace roof trusses to the building frame. Roof bracing must be applied in opposing directions, with the number, location and tie-down of bracing units to be determined as described in the relevant Standard. Roof trusses are braced using Roof Bracing to prevent buckling or rotation of trusses when affected by winds or heavy loads. Both the span of the roof and the shape of the roof determine the layout of the Roof Bracing.

Refer to Multinail's 'The Guide', AS4440 or AS1684 for more information on bracing requirements and special fixing details e.g. half trusses, cantilevers etc.

Roof Bracing can also be used as wall bracing. For information on Wall Bracing, refer to Multinail's Product Brochure or AS1684.

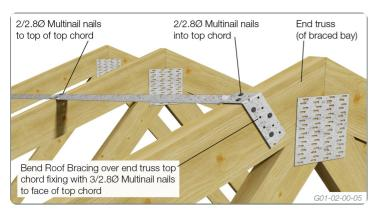
Splicing Detail



Heel End Fixing Detail



End Fixing Detail



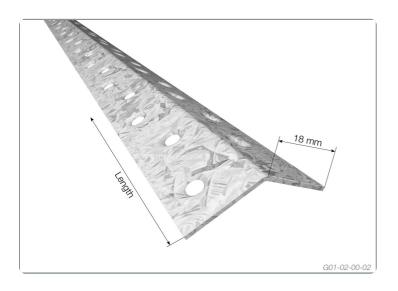
DESIGN LOADS

Size(mm)	Tension Capacity (kN)
36 x 1.0	8.4

DESCRIPTION AND PACKAGING

Manufactured from 36mm x 1.0mm Galvanised G300 Z275 Steel

Description	Product Code	Reference Code	Carton quantity	Carton kg.		
3.0m	TA0688	RB3000	8	6.6		
3.6m	TA0818	RB3600	8	7.9		
4.0m	TA0808	RB4000	8	8.8		
4.2m	TA0798	RB4200	8	10.5		
4.8m	TA0838	RB4800	8	10.5		
5.0m	TA0788	RB5000	8	11.0		
5.4m	TA0778	RB5400	8	11.8		
6.0m	TA0768	RB6000	8	13.0		
30mm x 2.8Ø Multinail Nails (TA302)						



Due to continual product improvement Multinail Australia Pty Ltd. reserves the right to change the product/s depicted - both in description and specification. This document has to be read in conjunction with Multinail's Technical Manual.